















# **Employee View Class PPAIDEN**



















## **About PPAIDEN**

The Banner screen, PPAIDEN, provides personal information for the employee. The types of information can be











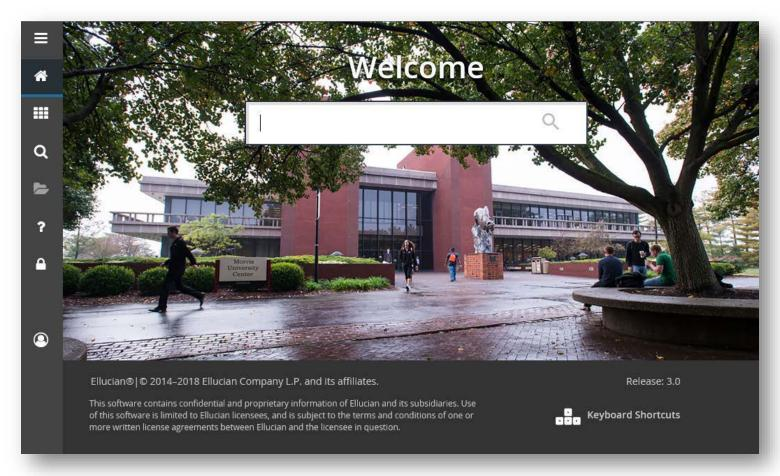








#### 1. Enter PEAREVW into the search field.













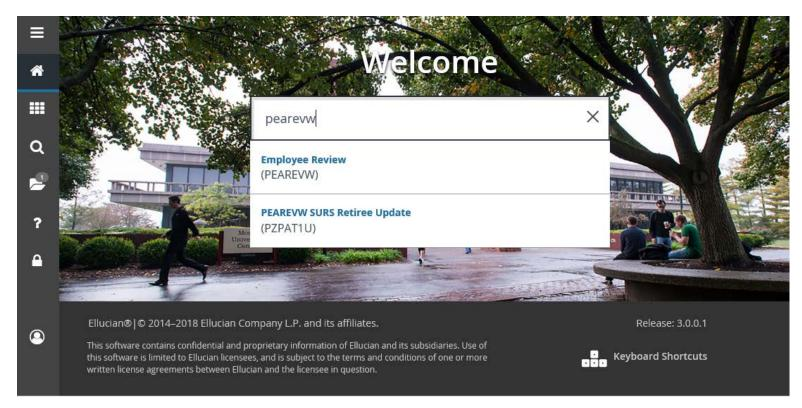








2. Press Enter on the keyboard or click link in drop down.













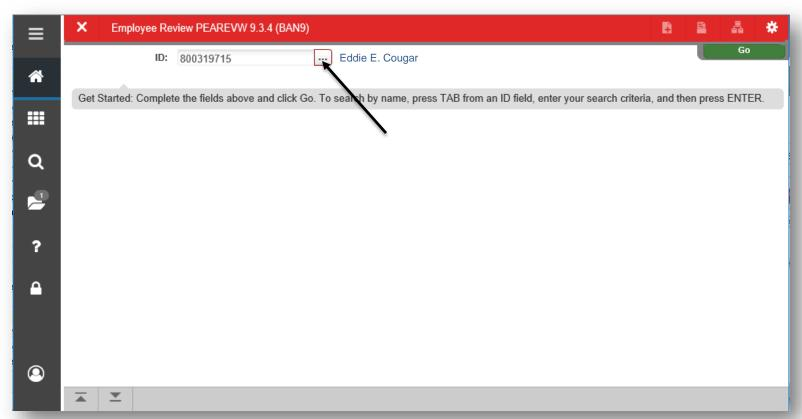








- 3. Enter employees Banner ID number (800 #).
  - -If Banner ID is unknown, click \_\_\_ to perform Alternate ID Search (see slide 9)





















4. Click Go or Next Section .

≡	Х	Employee Review PEAREVW 9.3.4 (BAN9)	B	<u>=</u>	A	#
<b>A</b>		ID: 800319715 Eddie E. Cougar		7	Go	
	Get	Started: Complete the fields above and click Go. To search by name, press TAB from an ID field, enter your search criteria,	and th	en press	ENTER	<b>.</b>
##						
Q						
<b>2</b>						
?						
<u> </u>						
<b>②</b>						
	_					











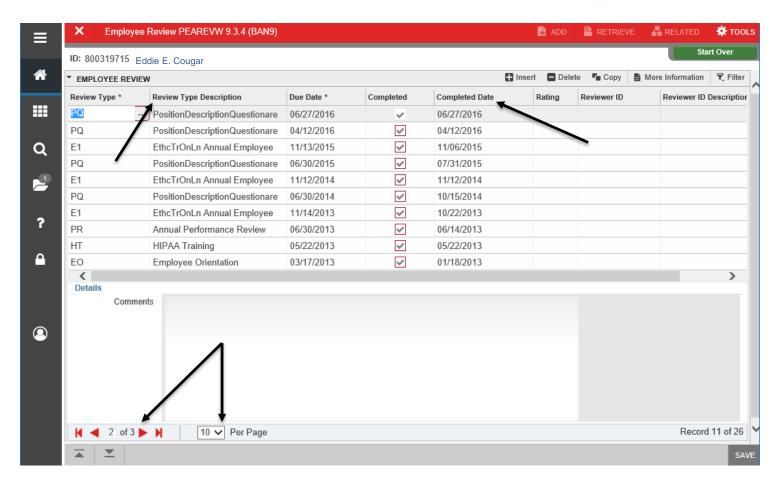








5. List of Review Types will populate including dates of completion and due dates. Utilize the Next Pages ▶ and per page icons 10 ✓ to view complete list of records.





















5. Use the Tools section to print or click Start Over enter the Banner ID of another employee.

≡	X Employee	Review PEAREVW 9.3.4 (BAN9)				ADD	RETRIEVE	룝 RELATED	TOOLS	
	ID: 800319715 Eddie E. Cougar									
<b>~</b>	▼ EMPLOYEE REVIEW ■ Insert ■ Dele							lete 🔓 Copy 🖹 More Information 🥄 Filt		
	Review Type *	Review Type Description	Due Date *	Completed	Completed Date	Rating	Reviewer ID	Reviewer ID	Description	
===	PQ	PositionDescriptionQuestionare	06/27/2016	~	06/27/2016			7		
	PQ	PositionDescriptionQuestionare	04/12/2016	~	04/12/2016					
Q	E1	EthcTrOnLn Annual Employee	11/13/2015	~	11/06/2015					
	PQ	PositionDescriptionQuestionare	06/30/2015	✓	07/31/2015					
.0	E1	EthcTrOnLn Annual Employee	11/12/2014	✓	11/12/2014					
	PQ	PositionDescriptionQuestionare	06/30/2014	✓	10/15/2014					
	E1	EthcTrOnLn Annual Employee	11/14/2013	✓	10/22/2013					
?	PR	Annual Performance Review	06/30/2013	✓	06/14/2013					
	HT	HIPAA Training	05/22/2013	✓	05/22/2013					
<u> </u>	EO	Employee Orientation	03/17/2013	✓	01/18/2013					
	<								>	
	Details	te								
Comments										
<b>(2)</b>										
•										
	Record 10 ✓ Per Page Record								1 11 of 26	
	<b>—</b>								SAVE	
	a –									



















## Performing Alternate ID Search

1. If ID number is unknown, click ......

■	X Employee Review PEAREVW 9.3.4 (BAN9)
<b>*</b>	ID:   Go
<b>Ⅲ</b>	Get Started: Complete the fields above and click Go. To search by name, press TAB from an ID field, enter your search criteria, and then press ENTER.
Q	
?	
•	
	<b>▼</b>











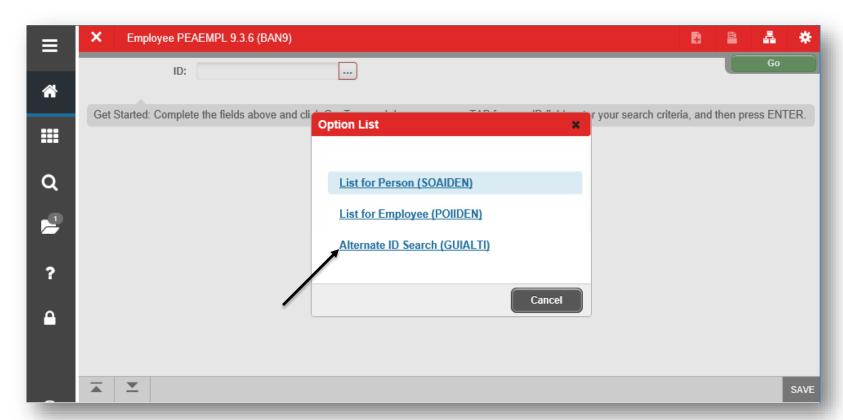








#### 2. Click Alternate ID Search (GUIALTI)





















3. Search a name by using the Last Name and/or First Name search criteria or select additional search criteria from the Add Another Field... ✓ dropdown and click Go Go .

≡	X SSN/	SIN Alternate ID S	Search GUIALTI	9.3.6 (BAN9)			ADD	RETRIEVE	₽ RELATED	# TOOLS	1
	▼ SSN/SIN/TIN A	ALTERNATE ID SEA	RCH					0	Insert 🗖 Delete	Г∎ Сору	T, Filter
A	Basic Filter	Advanced Filter									8
<b>==</b>	SSN/SIN/TIN		O ID		•	Person or Non-Pe	erson		•	1	\
Q	Last Name Cougar		First	Name	•	Add Another Fie	eld 🗸				\
<u></u>										Clear All	Go
?	SSN/SIN/TIN  Case Inse	ID ensitive Query	Person or Non Case Sensitive	Query	First Name	Middle Name	Prefix	Surfix	Birthdate	Change	ndicator
•											
•											
	<b>▼</b>									CANCEL	SELECT
	EDIT Red	oord: 1/1	G\$_OPT_BLOCK.S	SELECT_A_DESC [1]						ellı	ucian.











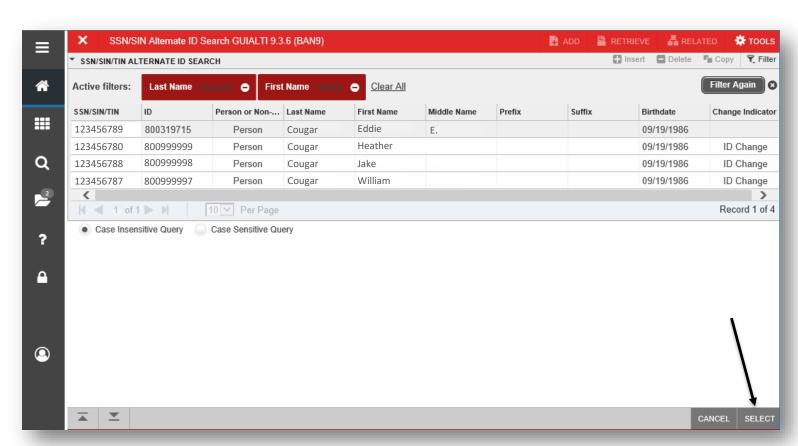








4. Select the row of the appropriate person and click Select Select













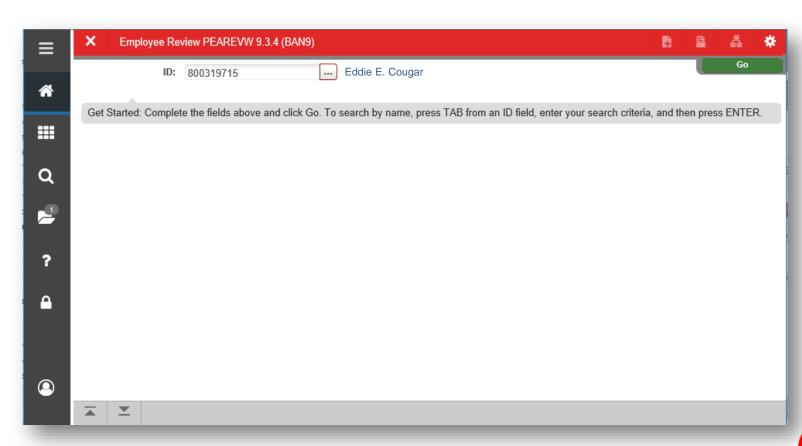








- 5. The employee's name will populate on the PEAREVW home screen.
  - (Return to slide 6)





















## Who can I call for help?

For assistance or additional information about the Employee View Access security class contact the Office of Human Resources at X2190.

