BACKGROUND

- Schools of Pharmacy currently utilize many strategies to predict future academic success of potential students during the application process, including standardized testing, GPA analysis, and verbal interviewing.
- Many of the current strategies for prediction of future academic success focus on objective data (GPA, exam scoring)
- The impact of prior pharmacy-field work experience on pharmacy school academic success is largely unknown.

OBJECTIVE

- Identify the impact of pharmacy work experience prior to beginning pharmacy school on first-year pharmacy student's subjective selfreported confidence of various pharmacy practice skills and abilities. • Identify the impact of pharmacy work experience prior to beginning pharmacy school objectively through scoring analysis of written and verbal assessment performed in class of various pharmacy practice skills and abilities.

METHODS

Study Design

• Observational, retrospective, longitudinal, survey-based study. The study protocol was approved by IRB, protocol number 1353

Inclusion Criteria

• Currently enrolled first year pharmacy students (P1) at SIUE SOP who are enrolled in the Fall 2021 Pharmacy Skills Lab 1 course and responded to at least one survey.

Exclusion Criteria

• All students who did not respond to at least one survey or withdrew consent at any time.

Study Measures – Dependent Variables

- Difference between pre- and post- survey response of self-reported confidence of ACPE Pre-APPE domains
- PBA 1 scoring

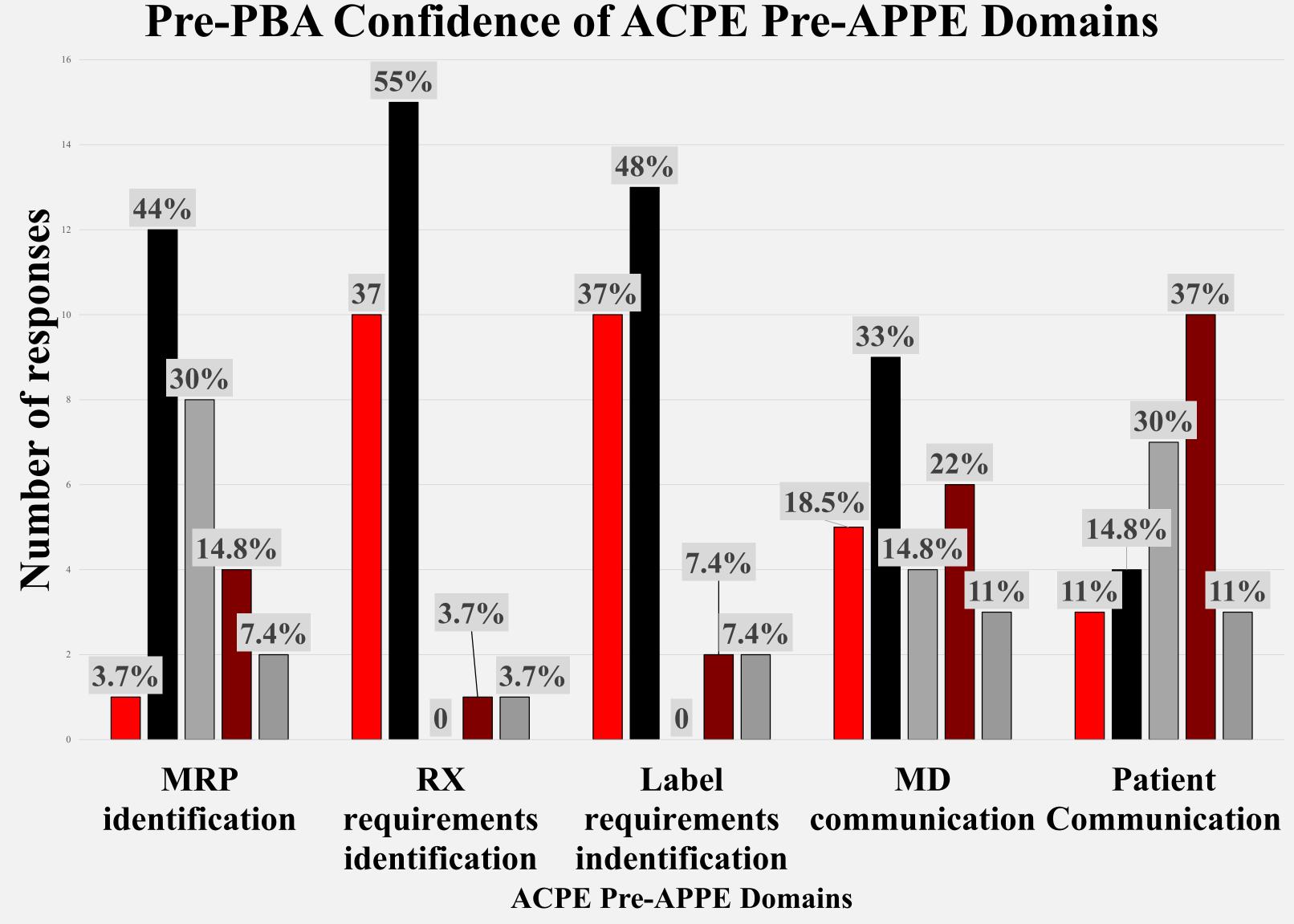
Data Analysis

- Data was collected as a whole and stratified based on whether or not students had prior pharmacy work experience.
- Each individual survey question was analyzed via mean scoring of a 5-point Likert scale, with 1 being very unconfident and 5 being very confident
- PBA scores were assessed via mean scoring of a 3-point scale, with 1 being fail, 2 being within 1 standard deviation of fail, and 3 being pass
- The summative mean of all 10 survey questions, as well as each PBA portion, were compared with a student's t test to determine a difference between strata.

Assessing the Perception and Outcomes of Pharmacy Practice Skills and Abilities in First Year Pharmacy Students

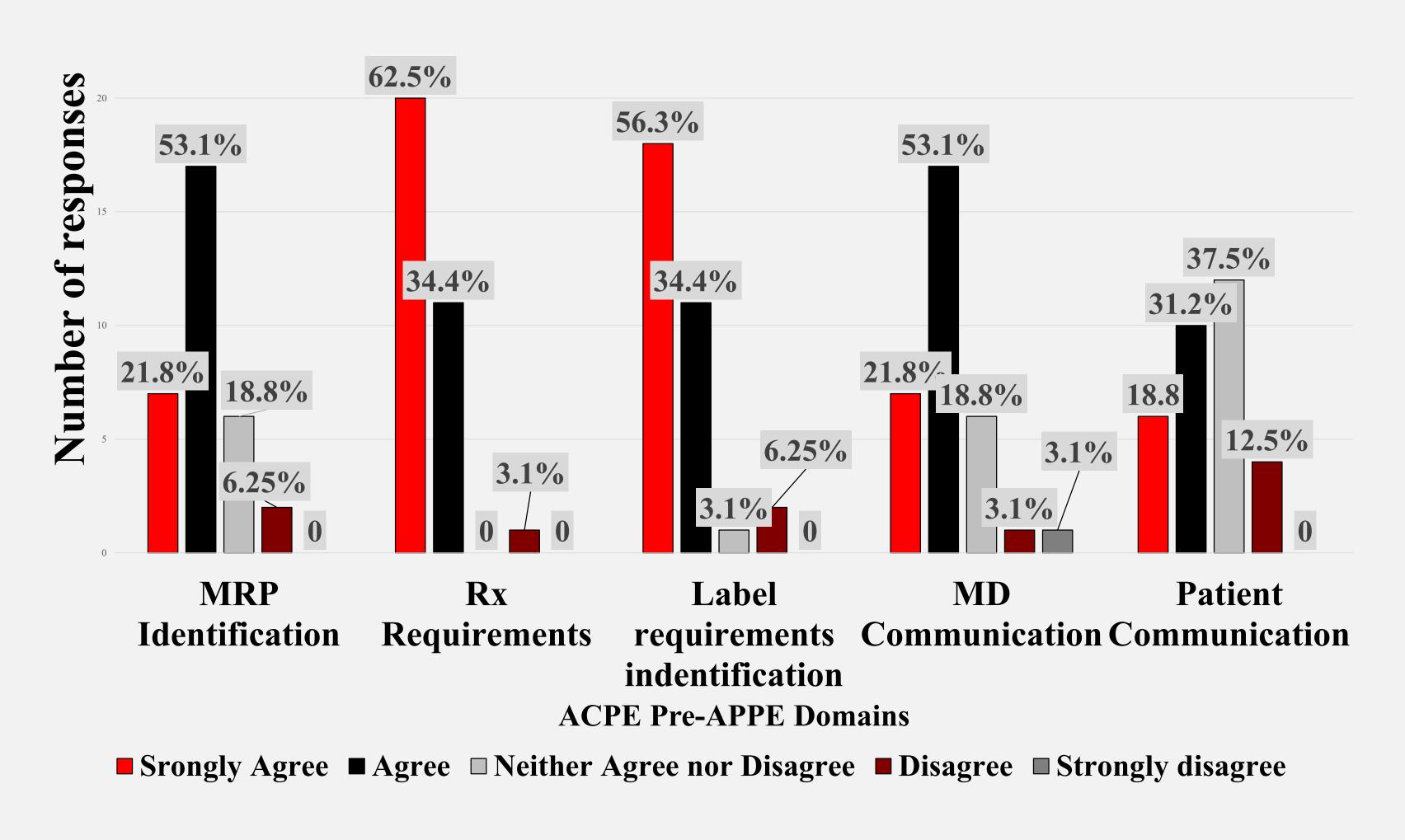
Zachary Drew, Pharm.D. Candidate and Alaine Hamilton, Pharm.D. Candidate **Stephanie Hunziker, PharmD, BCMTMS**

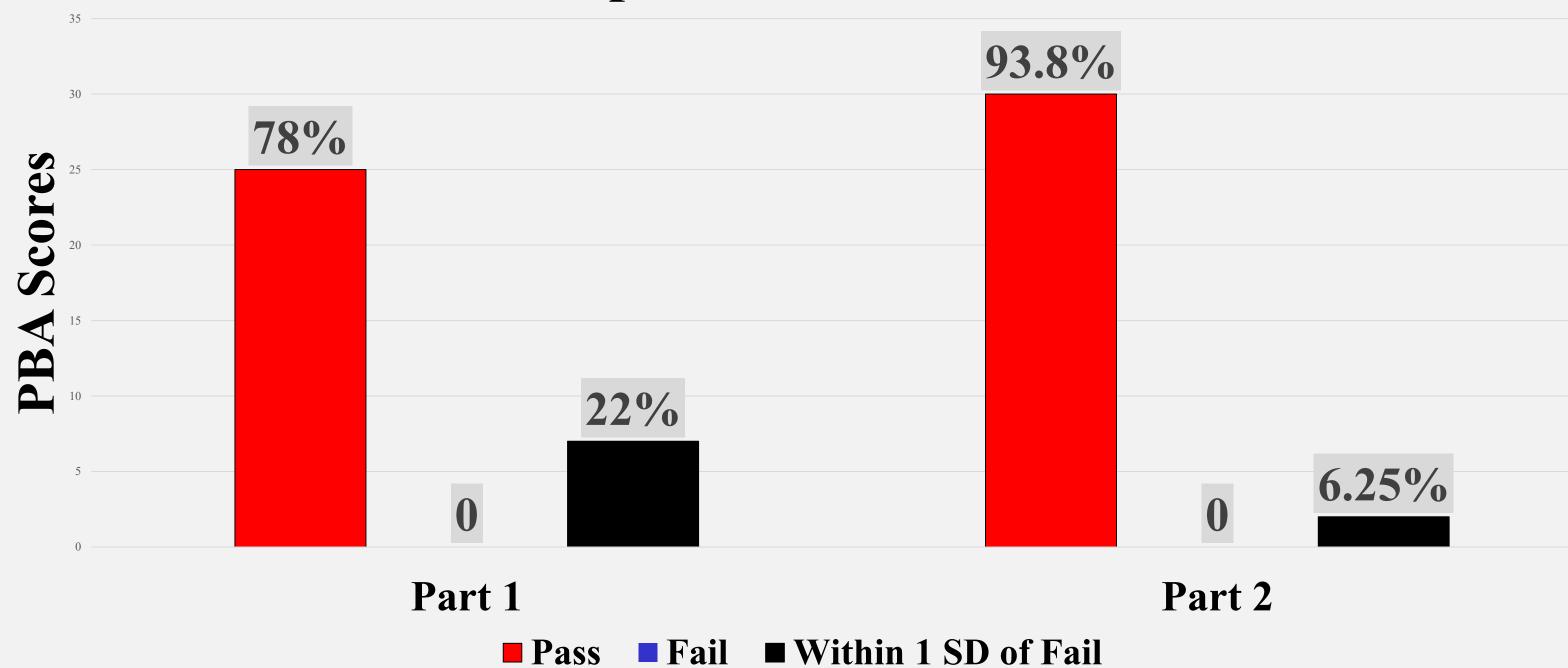
RESULTS



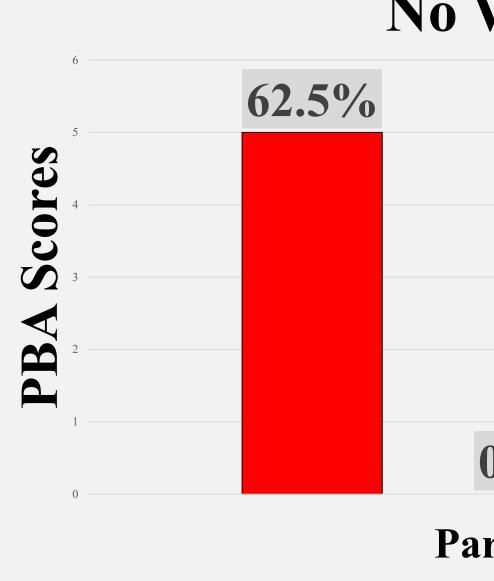
■ Strongly Agree ■ Agree ■ Neither Agree nor Disagree ■ Disagree ■ Strongly disagree

Post-PBA Confidence of ACPE Pre-APPE Domains





Work Experience vs PBA Results



Signed 37.5% 25% 25% Part 1 Part 2 Part 2 Part 1 Part 3 Part 3 Part 1 Part 3 Part 3 Part 1 Part 4 Part 2 Part 1 Part 4 Part 4 ACPE Pre- APPE Domains Work No Work Work Experience No Work Change in (Change in (Change in Mean)) Medication- Related Problems 3.27 3.00 3.92 3.83 Prescription Requirements 4.18 4.20 4.54 4.67 (+0.35) (+0.47) (+0.47) (+0.57) Iabel Requirements 4.09 3.60 4.46 4.17 (H0.37) (+0.43) 1.413 3.23 3.40 3.88 3.83 Communication 2.91 2.20 3.65 3.17 (+0.97) Work Experience Mean (95% CI) No Work Experience P-value Mean (95% CI) P-value P-value
Yes 25% 25% Part 1 Part 2 Part 2 Part 2 Pre-PBA Post-PBA ACPE Pre- APPE Domains Work Experience Experience (Change in Mean) No Work Experience Medication- Related Problems 3.27 3.00 3.92 (+0.65) (+0.83) Prescription Requirements 4.18 4.20 4.54 (+0.36) (+0.47) Label Requirements 4.09 3.23 3.40 3.88 3.83 Communication 2.91 2.20 3.65 3.17 (+0.74) (+0.97) Work Experience Mean (95% CI) No Work Experience Nean (95% CI)
Yes 25% 25% Part 1 Part 2 Part 2 Part 2 Pre-PBA Post-PBA ACPE Pre- APPE Domains Work No Work Experience Experience (Change in Mean) No Work Experience Medication- Related Problems 3.27 3.00 3.92 3.83 (+0.65) (+0.47) (+0.83) (+0.47) Label Requirements 4.09 3.60 4.46 4.17 MD 3.23 3.40 3.88 3.83 Communication 2.91 2.20 3.65 3.17 Mork Experience No Work Experience No Work Experience P-value Mean (95% CI) Mean (95% CI) P-value
Part 1Part 1Part 2Part 1Part 2Part 1Part 2Part 2No Work Experience(Change in Mean)Mean)Mean)Mean)Mean)AdditionRelated Problems4.184.204.544.67(Port Heisel Colspan="2">(Hoisel Colspan="2")MD3.233.403.83Colspan="2">Colspan="2">Colspan="2">Colspan="2">Colspan="2">Colspan="2">Colspan="2">Colspan="2">Colspan="2">Part
Pass \neg Fail \blacksquare Within 1 SD of FailPre-PBAPost-PBAACPE Pre- APPE DomainsWork ExperienceNo Work ExperienceWork Experience (Change in Mean)No Work Experience (Change in Mean)Medication- Related Problems3.273.003.923.83Prescription Requirements4.184.204.544.67Image: Label Requirements4.093.604.464.17Image: Label Requirements4.093.604.464.17Image: Label Requirements3.233.403.883.83Communication Communication2.912.203.653.17Work Experience Mean (95% CI)No Work Experience Mean (95% CI)P-value P-value
Pass \neg Fail \blacksquare Within 1 SD of FailPre-PBAPost-PBAACPE Pre- APPE DomainsWork ExperienceNo Work ExperienceWork Experience (Change in Mean)No Work Experience (Change in Mean)Medication-
Pass \neg Fail \blacksquare Within 1 SD of FailPre-PBAPost-PBAACPE Pre- APPE DomainsWork ExperienceNo Work ExperienceWork Experience (Change in Mean)No Work Experience (Change in Mean)Medication- Related Problems3.273.003.923.83Prescription Requirements4.184.204.544.67Image: Requirements4.093.604.464.17Image: Requirements4.093.604.464.17Requirements4.093.604.464.17Requirements4.093.604.464.17Requirements2.912.203.653.17MD Communication2.912.203.653.17Work Experience Mean (95% CI)No Work Experience Mean (95% CI)P-value P-value
ACPE Pre- APPE Domains Work Experience No Work Experience Work Experience (Change in Mean) No Work Experience (Change in Mean) Medication- Related Problems 3.27 3.00 3.92 3.83 Prescription Requirements 4.18 4.20 4.54 4.67 Requirements 4.09 3.60 4.46 4.17 Image: Requirements 4.09 3.60 4.46 4.17 ND Requirements 4.09 3.60 4.46 4.17 Image: Requirements 4.09 3.60 4.46 4.17 Requirements 0.3.23 3.40 3.88 3.83 Communication 2.91 2.20 3.65 3.1
APPE Domains Experience Experience (Change in Mean) (Change in Mean) Medication- Related Problems 3.27 3.00 3.92 3.83 Prescription Requirements 4.18 4.20 4.54 4.67 Label Requirements 4.09 3.60 4.46 4.17 MD Communication 3.23 3.40 3.88 3.83 Patient Communication 2.91 2.20 3.65 3.17 Work Experience Mean (95% CI) No Work Experience Mean (95% CI) No Work Experience Mean (95% CI) No Work Experience Mean (95% CI) Period
Medication- Related Problems 3.27 3.00 3.92 (+0.65) 3.83 (+0.65) Prescription Requirements 4.18 4.20 4.54 4.67 (+0.36) Label Requirements 4.09 3.60 4.46 4.17 (+0.37) MD Communication 3.23 3.40 3.88 (+0.66) 3.83 (+0.66) Patient Communication 2.91 2.20 3.65 3.17 (+0.74) Work Experience Mean (95% CI) No Work Experience Mean (95% CI) No Work Experience Mean (95% CI) P-value
Medication- Related Problems 3.27 3.00 3.92 3.83 Prescription Requirements 4.18 4.20 4.54 4.67 Label Requirements 4.09 3.60 4.46 4.17 Label Requirements 4.09 3.60 4.46 4.17 MD Communication 3.23 3.40 3.88 3.83 Communication 2.91 2.20 3.65 3.17 Work Experience Mean (95% CI) No Work Experience Mean (95% CI) No Work Experience Mean (95% CI) P-value
Related Problems 3.27 3.60 3.92 3.63 Prescription Requirements 4.18 4.20 4.54 4.67 Requirements 4.09 3.60 4.46 4.17 Label Requirements 4.09 3.60 4.46 4.17 MD Communication 3.23 3.40 3.88 3.83 Communication 2.91 2.20 3.65 3.17 Munication 2.91 2.20 3.65 3.17 Work Experience Mean (95% CI) No Work Experience Mean (95% CI) No Work Experience Mean (95% CI) P-value
Prescription Requirements 4.18 4.20 4.54 4.67 Label Requirements 4.09 3.60 4.46 4.17 MD Communication 3.23 3.40 3.88 3.83 Communication 2.91 2.20 3.65 3.17 Work Experience Mean (95% CI) No Work Experience Mean (95% CI) No Work Experience Mean (95% CI) P-value
Requirements 4.09 3.60 4.46 (+0.47) Label 4.09 3.60 4.46 4.17 Requirements 4.09 3.60 4.46 4.17 MD 3.23 3.40 3.88 3.83 Communication 2.91 2.20 3.65 3.17 Patient 2.91 2.20 3.65 3.17 Communication Work Experience No Work Experience P-value Mean (95% CI) Mean (95% CI) P-value P-value
Label 4.09 3.60 4.46 4.17 Requirements 4.09 3.60 4.46 4.17 MD 3.23 3.40 3.88 3.83 Communication 2.91 2.20 3.65 3.17 Patient 2.91 2.20 3.65 3.17 Communication Work Experience No Work Experience P-value Mean (95% CI) Mean (95% CI) P-value P-value
Label Requirements 4.09 3.60 4.46 4.17 MD Communication 3.23 3.40 3.88 (+0.57) MD Communication 3.23 3.40 3.88 3.83 Patient Communication 2.91 2.20 3.65 3.17 Work Experience Mean (95% CI) No Work Experience Mean (95% CI) P-value
Requirements (+0.37) (+0.57) MD 3.23 3.40 3.88 3.83 Communication (+0.66) (+0.43) (+0.43) Patient 2.91 2.20 3.65 3.17 Communication (+0.74) (+0.97) (+0.97) Work Experience No Work Experience No Work Experience P-value Mean (95% CI) Mean (95% CI) Nean (95% CI) P-value
MD Communication 3.23 3.40 3.88 3.83 Patient Communication 2.91 2.20 3.65 3.17 Work Experience Mean (95% CI) No Work Experience Mean (95% CI) No Work Experience Mean (95% CI) P-value
Communication 3.25 3.40 3.65 3.65 Patient Communication 2.91 2.20 3.65 3.17 Work Experience Mean (95% CI) No Work Experience Mean (95% CI) No Work Experience Mean (95% CI) P-value
Patient Communication 2.91 2.20 3.65 3.17 Work Experience Mean (95% CI) Work Experience Mean (95% CI) No Work Experience Mean (95% CI) P-value
Communication Z.71 Z.20 3.03 3.17 Communication (+0.74) (+0.97) Work Experience No Work Experience P-value Mean (95% CI) Mean (95% CI) Mean (95% CI)
(+0.74)(+0.97)Work Experience Mean (95% CI)No Work Experience Mean (95% CI)P-value
Mean (95% CI) Mean (95% CI)
Pre-Survey 4.08 (3.55-4.61) 3.30 (1.58-5.02) 0.33
Post Survey 4.22 (3.84-4.60) 4.05 (3.16-4.94) 0.194
PBA 1 Part 2.77 (2.61-2.93) 2.67 (2.29 - 3.05) 0.52
PBA 1 Part 2.94 (2.85-3.03) 2.11 (1.51-2.71) <0.01
2

The objective of our study was met as there were more passing grades in the prior work experience group of students than in the no work experience group of students and there were also more failing grades in the no prior work experience than in the prior work experience group. Although our research shows relevant data which could impact future pharmacy students, additional research is recommended in this area for a larger population across multiple schools of pharmacy.

Southern Illinois University Edwardsville School of Pharmacy

RESULTS

No Work Experience Vs PBA Results

CONCLUSION